

MC² EMC² workshop @Artemis Technology Conference 2016



October 6th, 2016

1. Morning session

9:00-9.30 Overview of EMC² project – achievements and challenges (Werner Weber)

9.30-10:00 System Architectures (Andreas Eckel)

10:00-10.30 Multi-core Hardware Architectures and Concepts (Rolf Meyer replacing Rainer Buchty)

10.30-11:00 Coffee break

11:00-11.30 Executable Application Models and Design Tools for Mixed-Critical, Multi-Core Embedded Systems (Albert Cohen)

11:30-12.00 EMC² towards standardization (Erwin Schoitsch)



EMC² workshop @Artemis Technology Conference 2016 cont'd



2. Afternoon session

13.30-14:00 Demo by Volvo (Thomas Söderqvist and Atul Yadav)

14.00-14:30 Real Time Concept Prototyping and Validation of Functional Safety Certification Test Measures by FPGA platform (Zuhal Clarke)

14:30-14.50 Carrier Under Carrier Interference Detector (Javier Valera)

14.50-15.10 Industrial manufacturing and logistics (Juha Kuusela)

15:10-15.30 Internet of Things (Yudani Riobo)





ARTEMIS 2013 AIPP5

EMC²

A Platform Project on Embedded Microcontrollers in Applications of Mobility, Industry and the Internet of Things

Werner Weber Infineon Technologies AG Werner.Weber@infineon.com +49 89 234 48470

... in cooperation with Alfred Hoess, Jan van Deventer, Frank Oppenheimer, Rolf Ernst, Adam Kostrzewa, Philippe Doré, Thierry Goubier, Haris Isakovic, Norbert Druml, Egon Wuchner, Daniel Schneider, Erwin Schoitsch, Eric Armengaud, Thomas Söderqvist, Massimo Traversone, Sascha Uhrig, Elena Terradillos, Manuel Sanchez, Javier Valera Juan Carlos Pérez-Cortés, Sergio Saez, Benito Caracuel, Jose Luis Gutiérrez, Juha Kuusela, Mark van Helvoort, Xing Cai, Bjørn Nordmoen, Geir Yngve Paulsen, Hans Petter Dahle, Michael Geissel, Jürgen Salecker, and Peter Tummeltshammer



Project Overview Numbers



Embedded Multi-core Systems for Mixed-Criticality Applications in Dynamic and Changeable Real-Time Environments – EMC²

(Artemis Innovation Pilot Project (AIPP)

➤ AIPP 5: Computing Platforms for Embedded Systems

➤ Budget: 93.9 M€

Funding: 15.7 M€ EU funding (Artemis)

26.7 M€ National funding

Resources: 9636 person months (803 person years)

Consortium: 101 Partners (plus 1 associate partner)

From: 16 EU Countries

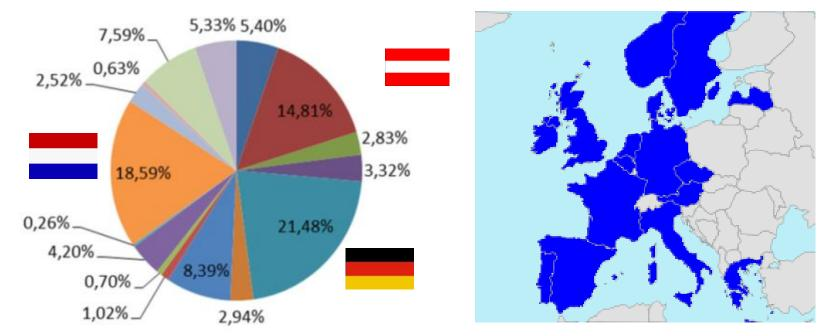
→ Largest ARTEMIS-JU project ever! most relevant EU players on board



Project Overview European Dimension



% of total costs per country



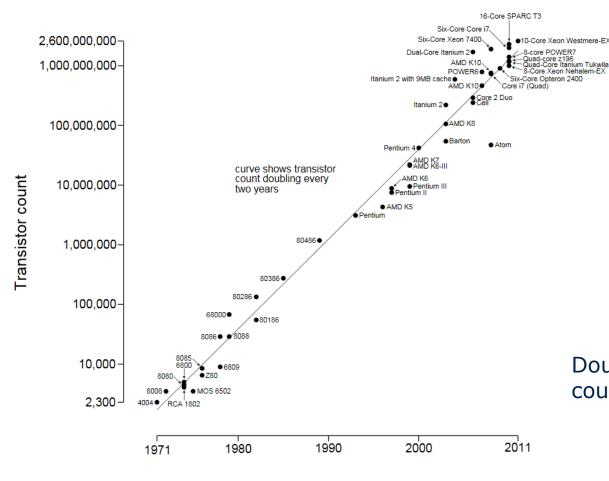




Technological Productivity



Microprocessor Transistor Counts 1971-2011 & Moore's Law



Doubling of transistor count every two years

Date of introduction



Software Productivity Michael Keating, Synopsis Fellow



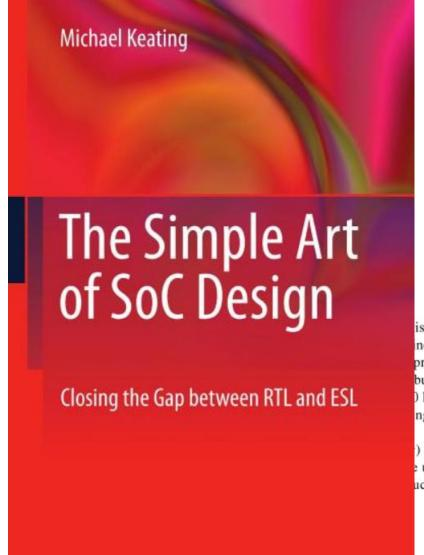
"We live in a world where function (hardware and software) is described in code. But code does not scale.

Individual coders cannot code more lines of code than they could decades ago.

And as the projects get bigger, productivity actually decreases:

One engineer can code about 10,000 lines of (debugged, production-ready) code in a year. But 100 Engineers cannot code 1,000,000 lines of (debugged, production-ready) code in a year"...

"The functionality of the 30 lines of code (per engineer-day) has increased very slowly over time, and most of this increase has been due to the use of libraries and IP. The introduction of C++ in 1983 also gave software productivity a small, one time gain."





Motivation for EMC2




- Very fast technological advances of μ-electronics in past decades
- > Amazing capabilities at lowered cost levels
- Today primarily exploited in consumer-oriented products
- Systems quickly put together since the next technology generation is already waiting around the corner
- Errors may be tolerated and a new execution attempt started
- ➤ This (and similar) way(s) of handling errors acceptable for consumer products



Application innovation

- ➤ In professional areas the consumer approach is not feasible: Automotive, Avionics, Space, Industry, Health care, Infrastructure
- > Need much higher level of operational reliability
- Higher HW/SW complexity
- > Have to fulfill real-time safety requirements
- > Dynamic reconfiguration during runtime
- > Prime task of EMC² to bring two worlds together
 - Consumer world: use of advanced µC systems
 - Professional world: reliability, complexity, real-time

















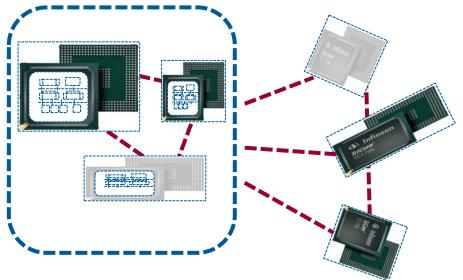




EMC² Technological innovation



- Mixed Criticality
 - Handle applications with different priorities
- Dynamic Re-configuration
 - Full range of dynamic changes on application level
- Hardware Complexity
 - Variable number of control units at runtime





Application innovation



- ➤ EMC² Embedded Multi-core Systems for Mixed-Criticality Applications in Dynamic and Changeable Real-Time Environments
- > Applications: Automotive, Avionics, Space, Industry, Health care; Infrastructure

- > Improve performance, lower cost
- > Improve energy efficiency













Model based Design for MC Systems

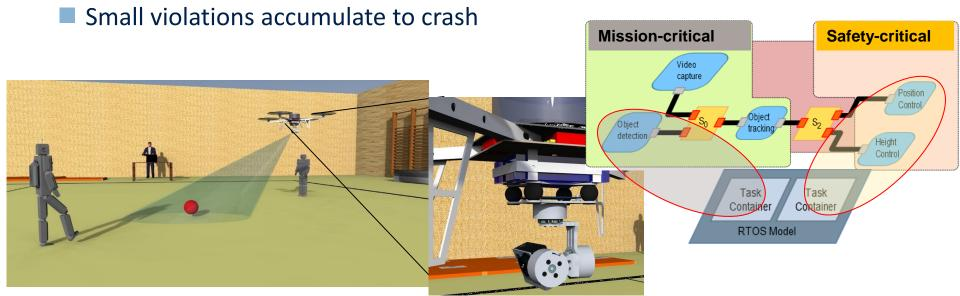


Goal: Safe optimization of QoS in Mixed-Critical Applications

Use-case Avionic Control and Payload Platform for Multi-Rotor Systems

- Safety critical System
 - 3 parallel Flight Control Tasks (2 ms)
 - 6 Sensor Channels (2-30ms)
 - 3 Sensor Compute Tasks (2 ms)

- High Throughput Video application
 - Mission critical object detection
 - Minimal 6 frames/second
 - Demand for high data throughput



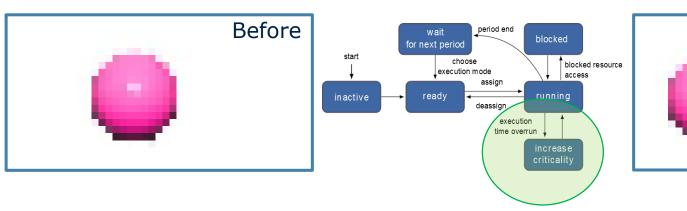


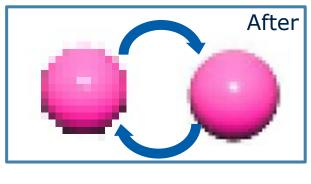
EMC² Optimized QoS in Mixed-Critical **Applications with Dynamic Criticalities**



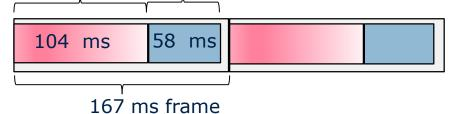
Static schedule (WCET based)

Dynamic Criticality Modes





Flight CS Video Proc: 300x200 px.



95% (typical case) Flight CS: 64 ms Leaves: 103 ms or 460x320 px.

OK	FullQ	OverR	DegQ

Criticality Policy	# Degraded	# Full Quality	Av. Throughput
Static	30	0	1055 Kib/sec
Dynamic	13 (±3)	17(±3)	1923 Kib/sec (182%)



Dynamic runtime environments and services





- Various advanced mechanisms (~80) enabling
 - handling high congestion in networked systems
 - □ e.g. in cooperative intelligent transportation system (ITS) with wireless sensor networks
- mixing different criticality domains in networks for performance and high integration
 - automotive Ethernet networks
 - networks-on-chip

dynamic network reconfiguration

Page 14

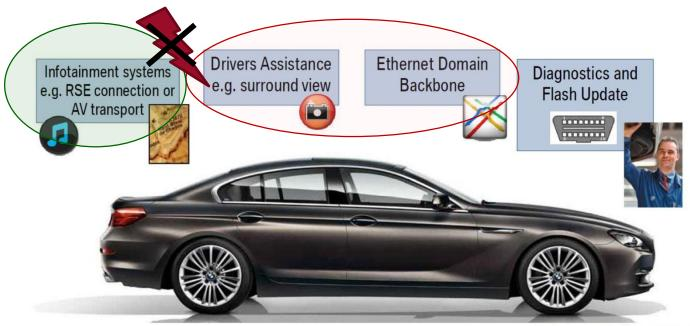


Dynamic runtime environments and services



- Isolation between safety critical parts and user domain
 - Improving security
 - Inter-core communication
 - Reduced Power Consumption

Advanced Virtualization and Isolation Mechanisms



Source: Lars Völker, BMW AG


EMC² HW Architectures & Concepts Time-of-Flight 3D Imaging



- Objective: Exploration of novel Time-of-Flight (ToF) 3D imaging concepts targeting multi-cores and mixedcriticality
- Key achievements
 - ToF / RGB sensor fusion
 - First time high-performance sensor fusion solution for embedded systems achieved
 - Upscaled resolution, increased sharpness, less noise, less motion artifacts, high Frames per second
 - ☐ HW-accel. ToF processing
 - Novel Zynq-based system solution for mixed-critical app.



ToF 3D camera



Low-res. ToF image



High-res. RGB image




ToF/RGB fused 3D image



EMC² Digitalization of Software **Engineering, Why?**







BUG PATCH



EMC² Digitalization of Software **Engineering, Why?**





BUGFIXING with high CRITICALITY, because the "Bugfix" destroyed the derailer

BUG FIXED at least to some degree

WP5 Egon Wuchner, Siemens 18.10.2016 Page 18



EMC² Digitalization of Software Engineering, Why?



The result of the bugfixing was:

One problem is fixed, another one is created. This looks like software engineering...

[Herman Veldhuizen, during its way from Norway to Tibet]

Source:

http://www.hermanveldhuizen.com/wp/?p=141

WP5 18.10.2016 Egon Wuchner, Siemens Page 19

EMC² Digitalization of Software Engineering



Context

- Software development with a high focus on time-to-market
- Time is therefore critical and the test-team is always overloaded

□ Problem

- How to verify 258 bug fixes provided with the last software version?
- There is not enough time to re-verify all of them.
- Which bug fixes could be ignored safely?

Solution

- Use the big-data approach and calculate a *criticality-factor* for every bug fix which reflects the complexity of every bug fix.
- The higher the *criticality-factor* the higher is the probability that a new bug might have been introduced.
- Bug fixes with relatively low *criticality-factors* could be ignored, i.e. they do not need to be re-tested by the test team.

WP5 18.10.2016 Egon Wuchner, Siemens Page 20



Details of the Solution



- 1. Analyze the complete Software data base under development, by:
 - Count the number of change operations (commit/check-in) for every single bug-fix
 - Count the number of **different developers** involved <n>
 - Count the number of different software modules which had been changed
 <s>
- 2. Multiply all this numbers listed above, like:

criticality-factor = c * n * s

Recursively through the complete software structure, which could be several million lines of code

18.10.2016 Egon Wuchner, Siemens WP5 Page 21



Qualification and Certification



Cyber Physical Systems

- ☐ Important trend across application domains
- ☐ Huge potential for new applications and business

But there are significant challenges ahead that might be show stoppers:

- Safety
- Security (for Safety!)
- Adaptability, dynamic system evolvement and reconfigurability over lifetime



Cf. "Umsetzungsempfehlungen Zukunftsprojekt Industrie 4.0"



Application Topics in EMC2



- Automotive
- Avionics
- Space
- > Industrial manufacturing
- Logistics
- > IT-infrastructure ('Internet of Things')
- > Healthcare
- Railway
- Seismic surveying














Reduce Number of Control Units Save cost and increase performance

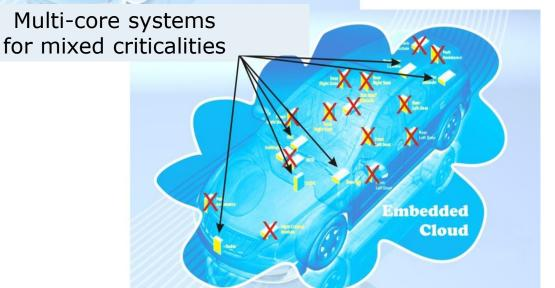


Many heterogeneous single-core systems, specialized for the individual criticality levels



Aggregate resources In multi/many cores, ECU networks







Offer system properties as services and not as independent systems

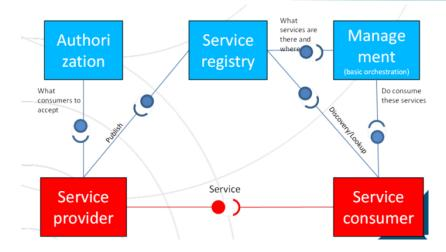
WP7 18.10.2016 Page 24

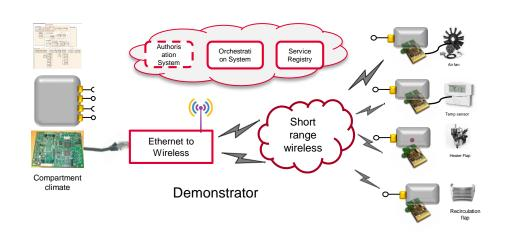


Service-oriented Architecture for embedded truck architecture



- Objective: SoA for embedded truck architecture
 - Vehicle as a service in larger application domain, or Multi service provider: each potential in-vehicle software element as a service
 - Functionalities in form of services orchestrated at design/runtime
 - Resource aware services for realtime systems







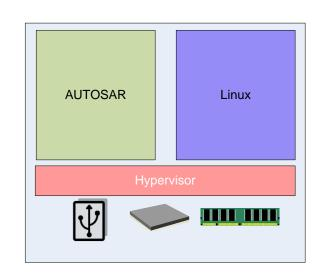
Multiple OS support and virtualization




- **Objective**: Multiple OS support and virtualization
 - merge multiple ECUs and reduce hardware costs
 - separate software components of different criticality, e.g. safety or security
 - better utilization of hardware resources

Key achievement

 □ Prototype of Embedded Linux and AUTOSAR running within the same MCU using the open source Xen Hypervisor (HW Dual Core ARM A7)







Multicore Processors for Avionics



Objective:

Since certification authorities have concerns on mixed-critical applications on MCPs, the goal is to implement a safety net for the MCP, mitigating unforeseen or undesirable MCP operation using SW Hypervisor that monitor the MCP. Based on this information the monitor will decide if the MCP operates in normal conditions. In case of abnormal behaviour of the MCP the monitor can warn the pilot that the system is no longer operational

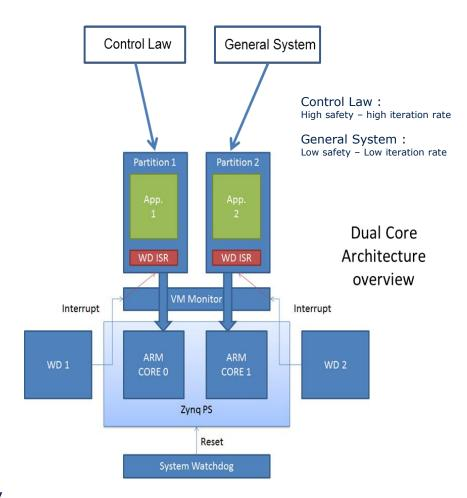
Results:

No functional interference between partitions;

Bounded temporal interference (<4%) of one faulty partition on the other fault-free one.

Good separation thanks to HW watchdog + virtualization.

Hardware features to guarantee bounded quality of services are needed.









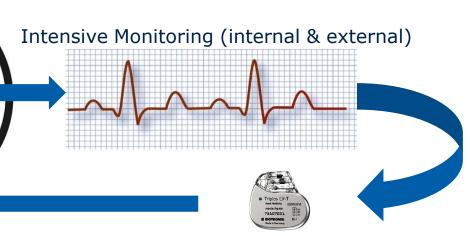
Page 27



Avionics



- Objective: Enable Multicores for use in safety critical avionics applications
- Key achievements
 - □ External & Internal Monitoring of MC Activities
 - Dynamic runtime techniques to control multicore behaviour and timing of critical tasks



Multicore Pacemaker

Use-case Helicopter Terrain Awarness and Warning System will be implemented using Monitoring & Pacemaker technology



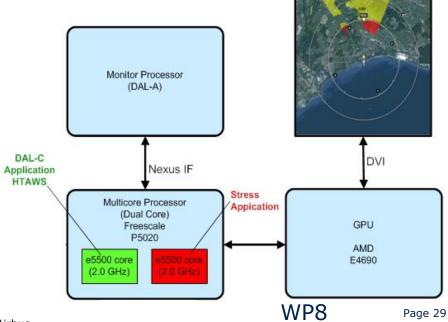
Avionics



- Two Monitoring & Pacemaker approaches implemented:
 - **External monitoring and control** by a separate hardware for highly critical avionics systems. The external hardware monitors the main multicore system and provides extra functionality in case of a complete failure of the main multicore.

■ Internal monitoring and control by enhanced system software support. The internal approach saves the extra hardware (costs, weight and space) and allows more fine-grained control.

Both approaches show advantages and disadvantages which are evaluated



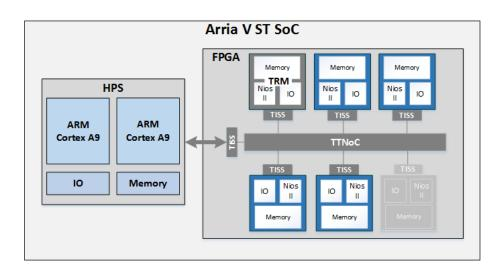




MPSoC Hardware for Space

■**Objective:** Heterogeneous time-triggered architecture implemented on a hybrid MPSoC platform

■Key achievements: Architecture hardware definition Time-triggered Network-On-Chip Trusted Interface Subsystem Trusted Resource Manager







Payload Applications for Space




■**Objective:** MPSoC image processor based on CCSDS 122 & 352 standards

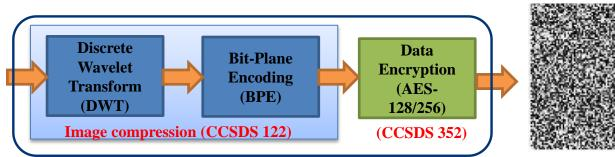
■Key achievements:


Implementation of CCSDS 352 standard for data encryption based on OpenMP paradigm

Partial Implementation of CCSDS 122 standard for image compression based on OpenMP paradigm Discrete Wavelet Transform

Validation on a Multicore architecture (ARM Quad-Core)









Quality Control by 3D Inspection



■Objective:

Comparison between sequential and parallel models for a task of 3D object reconstruction. Object reconstruction used to distinguish different objects and to find surface defects based on texture comparison.



■Key achievements:

Increased overall inspection performance by 300%: With OpenMP parallelization and an execution platform composed of 2 processors, 16 cores and multithreading capabilities a reduction of computation time from 24.563 milliseconds to 7.996 milliseconds is achieved by exploiting coarse parallelism and thus decreasing latency.



Service Oriented Architecture on Multicore Embedded Systems

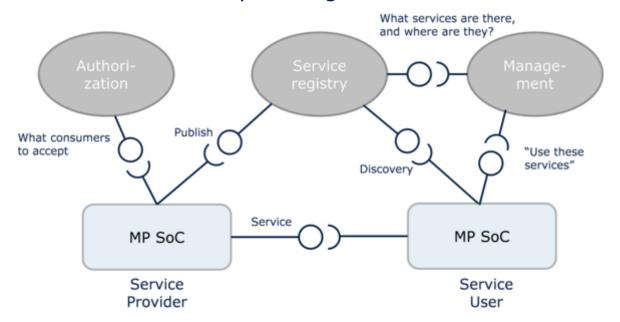


Objective:

 Design and implement an accurate, fault tolerance and reliable timing system distribution for usecase 'Synchronized low-latency deterministic networks'

Key achievements

- □ Synchronization accuracy <1ns based on enhanced PTP protocol.</p>
- □ Ethernet traffic with low latency and high determinism





Synchronized low-latency deterministic networks



Key achievements

☐ Timing Scalability (Fig. A)

Signal propagation jitter is always under 250ps in all nodes

Dependability features (Fig. B)

Low-cost redundant implementation

Single point of failure avoidance

Able to recover from a failure with ~zero-recovery time.




Fig A: Timing scalability jitter and QoS test using a daisy-chain setup with White Rabbit



Fig B: Heterogeneous Time distribution with White-Rabbit and IRIG-B in a daisy-chain setup and a redundant HSR ring





Seismic processing



Purpose: Produce images of geological features and their structure below the surface of the earth

On sea:

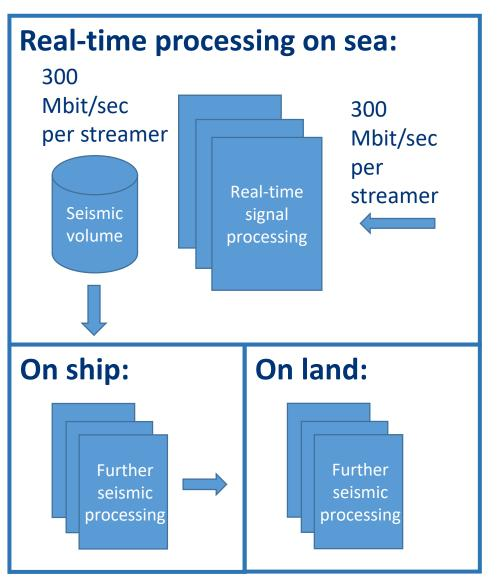
- Networked computers
 - In the streamers > 2 000 computers
 - Onboard the ship > 200 computers
- Compute power > 2 Tflops
- Number of sensors > 200 000
- Huge Data rate 1-3 Gbit/s
- Disk capacity > 100 Tbytes

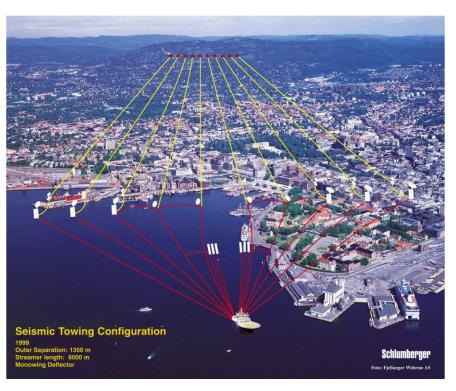




Seismic processing







200 computers with 4 000 cores



8-14 streamers behind ship Streamer length 10km - 14 km 100 - 200 computers per streamer 200 000 sensors per streamer

18.10.2016 WP12 Page 36



Potential impacts on Seismic Processing at sea and on land



- Reduced engineering time: New algorithms exploiting multicores can be implemented much faster.
- Reduced execution time: Reduced execution time translates into reduced costs for seismic processing.
- Achievement 2016 Q1:
 For the first prototype, the generated C++ code runs
 2-4 as fast as the MATLAB code.



[simula . research laboratory]







Video surveillance for critical infrastructure



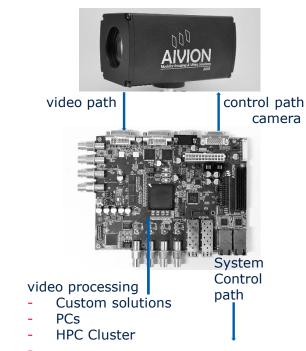
- □ Video applications are entering into more and more markets such as
 - Surveillance
 - ☐ Medical applications
 - Automated driving
 - Quality control in production
 - □ Automatic access control


Objective: Acceleration of an object (face) detection algorithm by using multi-core or FPGA architectures.

Achievements: Implemented object/license plate detector in Xilinx Zynq

Experiments with High Dynamic Range detection of license plates

Further experiments with Random Forests for object detection





Random forest vehicle detector WP12 Page 38

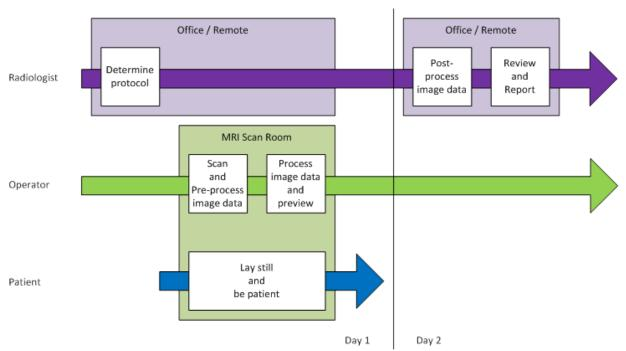


Medical imaging



- Purpose: Advanced diagnostic MR Imaging
- Challenge:

Prevent patient call back for complex diagnostic procedures



Workflow before EMC² (state-of-the-art)



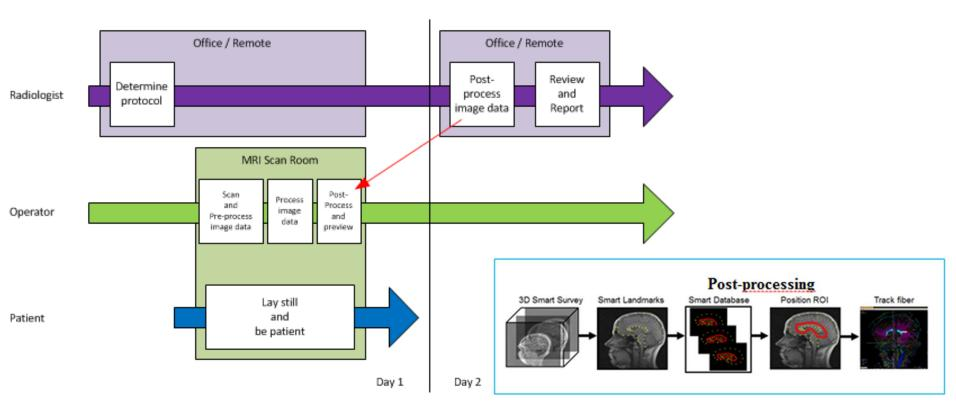


Medical imaging



Challenge:

Prevent patient call back for complex diagnostic procedures



Workflow after EMC² (innovation)

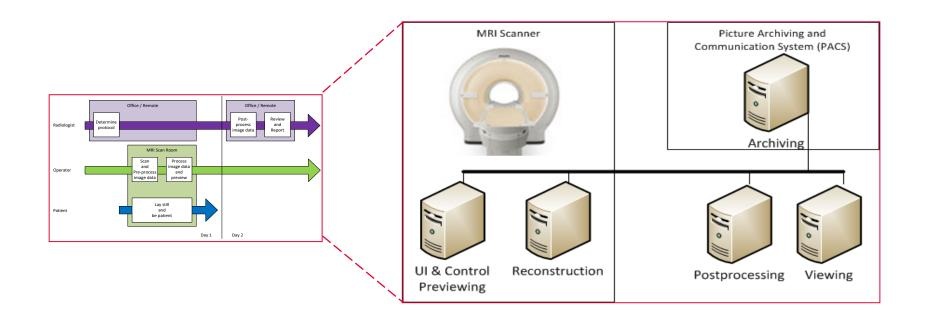




Medical imaging



■ **Objective:** Go from separate tasks deployed on separate systems to a single system solution







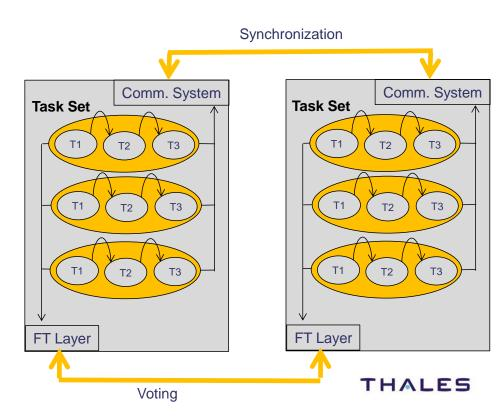
Railway applications



■ Fault tolerant platform, a common base for railway applications (mainline & urban)

Objectives:

- Extend programming models to better exploit multicore resources
- Extend hardware health monitoring for multicore
- □ Use TAS Platform in a virtual environment Pike OS Hypervisor



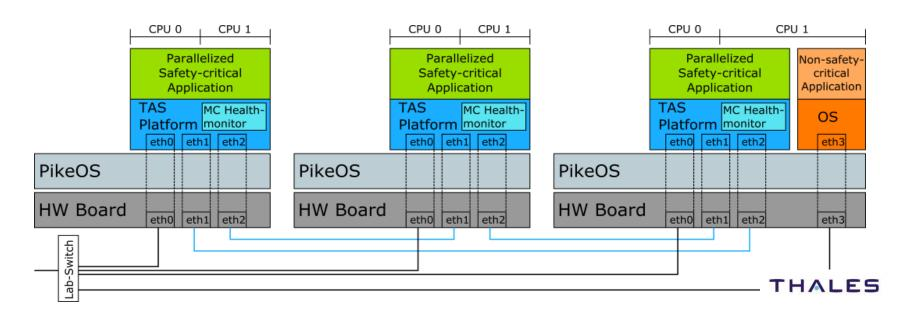


Railway applications



Key achievements:

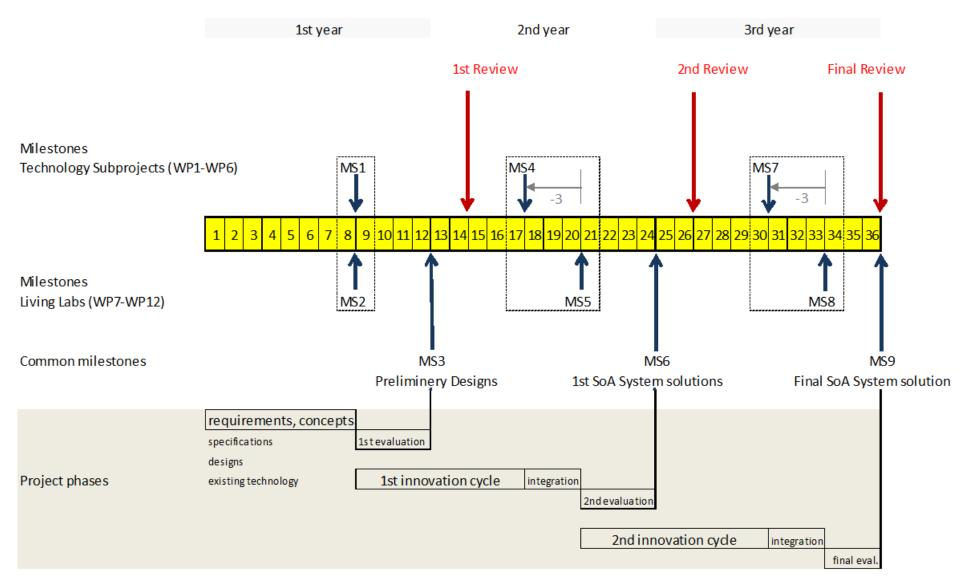
- Classification of parallelization techniques for safety-critical applications
- □ First implementation for health monitoring (memory testing)
- First prototype running on virtualized environment (PikeOS)





Work Plan

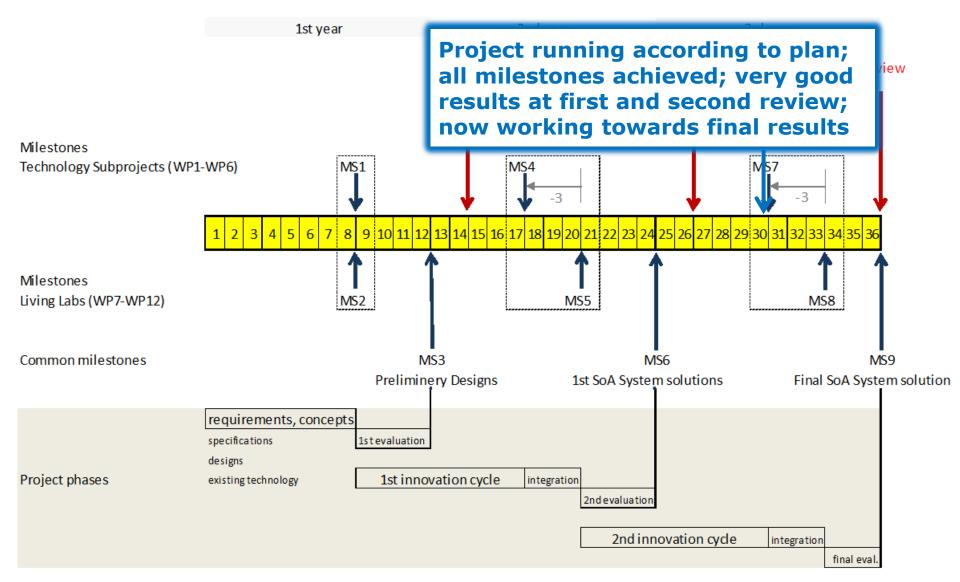






Project monitoring: Milestones MS1, MS2, MS3 achieved







Public project website



- > First version online at project start: www.emc2-project.eu
- ➤ New and significantly extended version online since beginning of July 2014: www.artemis-emc2.eu
- Website is updated whenever news, events and other information for publication becomes available (latest update after finalization of the 2nd EMC² Newsletter)

